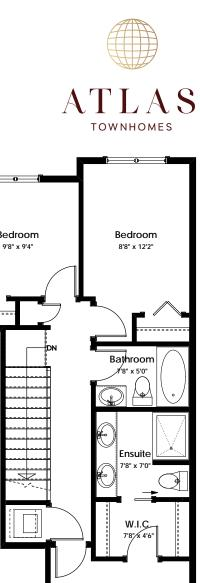
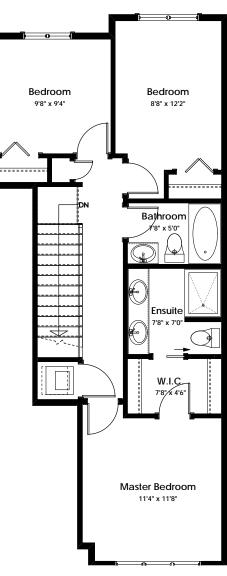
## SL 18 2811 Aster Crt 3 BEDROOMS | 2.5 BATHS

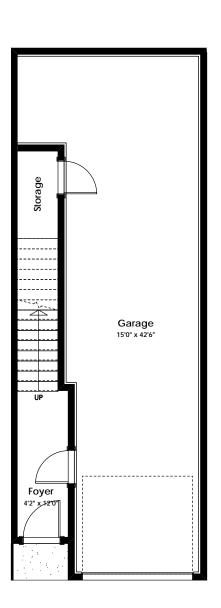
LOWER		137	SQ. FT.
MAIN		689	SQ. FT.
UPPER		707	SQ. FT.
TOTAL		1533	SQ. FT.

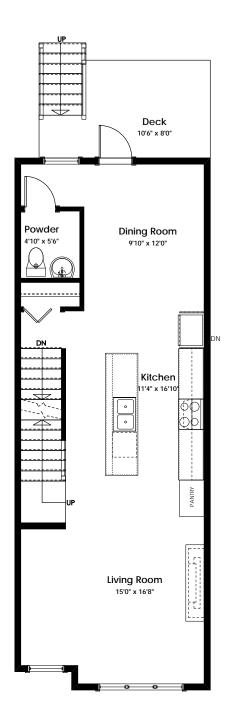


These plans and renderings are not intended to fully or completely represent the final product. Plans and renderings provided are preliminary layouts only for general review of type and size by client group. All sizes are approximate and subject to revision as design development proceeds. Details including but not limited to colours, interior and exterior details, landscaping, existence and location of retaining walls, views, and type and location of development on surrounding properties are all subject to change. Renderings are an artistic representation of the proposed home.









LOWER FLOOR 137 SQ.FT.

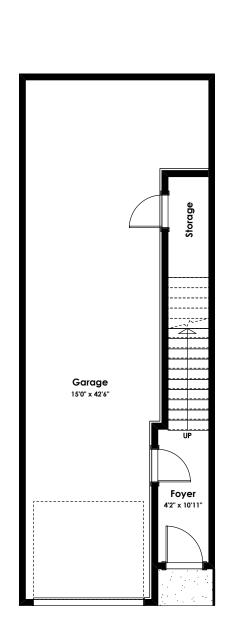
MAIN FLOOR 689 SQ.FT. UPPER FLOOR 707 SQ.FT.

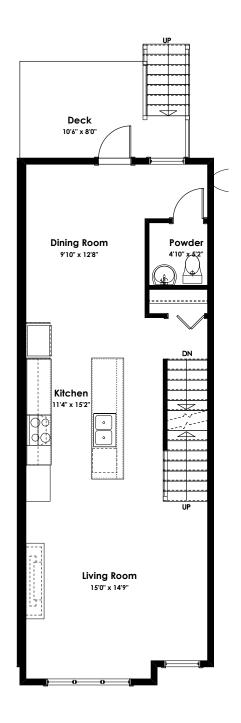
## SL 19 2809 Aster Crt 3 BEDROOMS | 2.5 BATHS

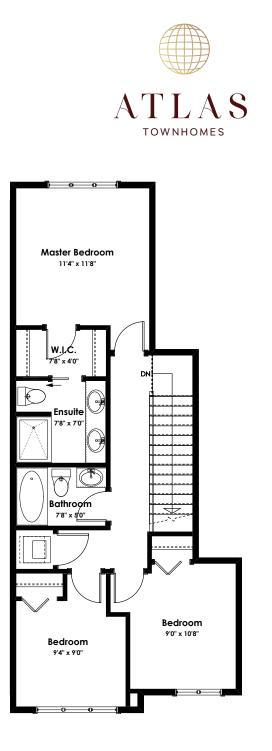
LOWER		132	SQ. FT.
MAIN		689	SQ. FT.
UPPER		704	SQ. FT.
TOTAL		1525	SQ. FT.



These plans and renderings are not intended to fully or completely represent the final product. Plans and renderings provided are preliminary layouts only for general review of type and size by client group. All sizes are approximate and subject to revision as design development proceeds. Details including but not limited to colours, interior and exterior details, landscaping, existence and location of retaining walls, views, and type and location of development on surrounding properties are all subject to change. Renderings are an artistic representation of the proposed home.







LOWER FLOOR 132 SQ.FT.

MAIN FLOOR 689 SQ.FT.

UPPER FLOOR 704 SQ.FT.

## SL 21 1445 Stella Lane 3 BEDROOMS | 2.5 BATHS

LOWER	621	SQ. FT.
MAIN	638	SQ. FT.
UPPER	743	SQ. FT.
TOTAL	2002	SQ. FT.



These plans and renderings are not intended to fully or completely represent the final product. Plans and renderings provided are preliminary layouts only for general review of type and size by client group. All sizes are approximate and subject to revision as design development proceeds. Details including but not limited to colours, interior and exterior details, landscaping, existence and location of retaining walls, views, and type and location of development on surrounding properties are all subject to change. Renderings are an artistic representation of the proposed home.



J

€

5'0" x 6'4"



LOWER FLOOR 621 SQ.FT.

MAIN FLOOR 638 SQ.FT.

UPPER FLOOR 743 SQ.FT.

## SL 22 1447 Stella Lane 3 BEDROOMS | 2.5 BATHS

### SPECIFICATIONS

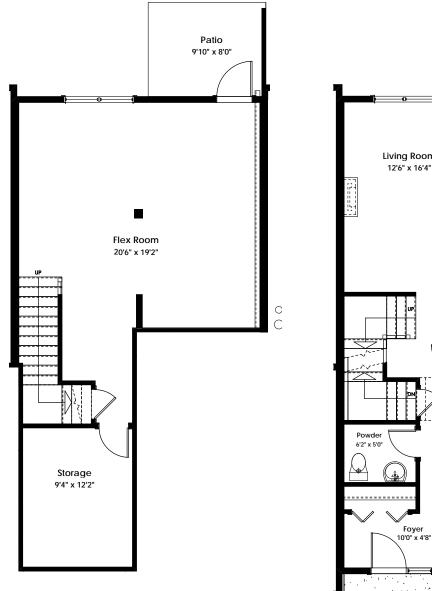
LOWER	628	SQ. FT.
MAIN	640	SQ. FT.
UPPER	771	SQ. FT.
TOTAL	2039	SQ. FT.

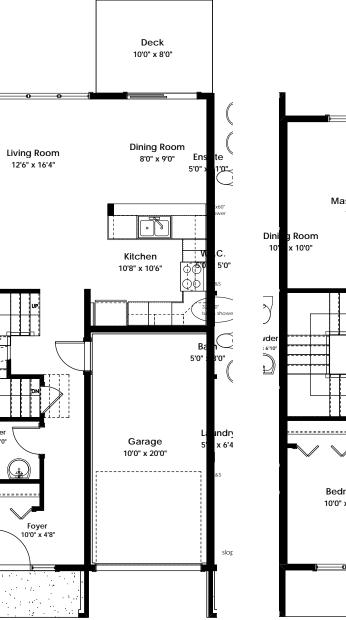


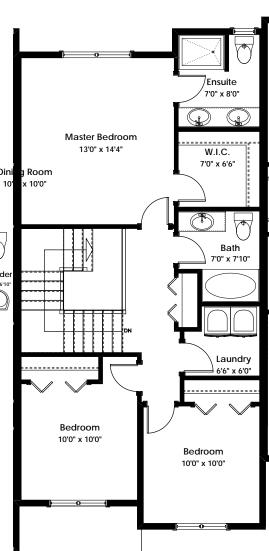
These plans and renderings are not intended to fully or completely represent the final product. Plans and renderings provided are preliminary layouts only for general review of type and size by client group. All sizes are approximate and subject to revision as design development proceeds. Details including but not limited to colours, interior and exterior details, landscaping, existence and location of retaining walls, views, and type and location of development on surrounding properties are all subject to change. Renderings are an artistic representation of the proposed home.



 $\underset{\text{townhomes}}{\text{ATLAS}}$ 







LOWER FLOOR 628 SQ.FT.

MAIN FLOOR 640 SQ.FT.

UPPER FLOOR 771 SQ.FT.

## SL 23 1449 Stella Lane 3 BEDROOMS | 2.5 BATHS

### SPECIFICATIONS

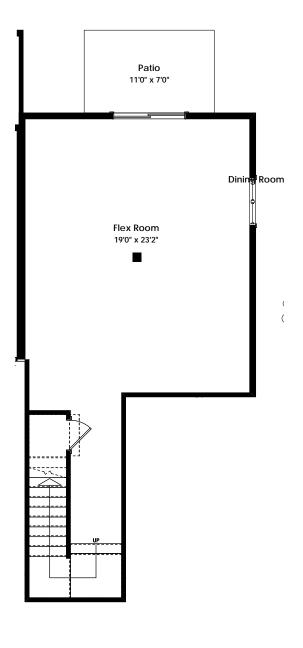
LOWER	623	SQ. FT.
MAIN	635	SQ. FT.
UPPER	743	SQ. FT.
TOTAL	2001	SQ. FT.



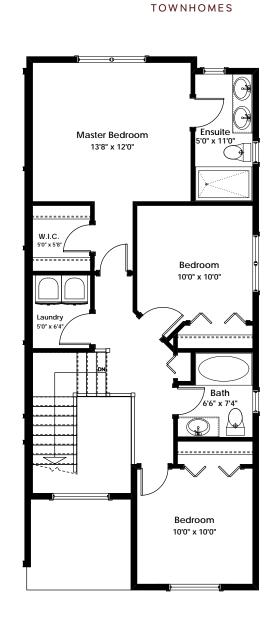
These plans and renderings are not intended to fully or completely represent the final product. Plans and renderings provided are preliminary layouts only for general review of type and size by client group. All sizes are approximate and subject to revision as design development proceeds. Details including but not limited to colours, interior and exterior details, landscaping, existence and location of retaining walls, views, and type and location of development on surrounding properties are all subject to change. Renderings are an artistic representation of the proposed home.



ATLAS







LOWER FLOOR 623 SQ.FT.

MAIN FLOOR 635 SQ.FT.

UPPER FLOOR 743 SQ.FT.

## SL 24 1453 Stella Lane 3 BEDROOMS | 2.5 BATHS

### SPECIFICATIONS

LOWER		621	SQ. FT.
MAIN		638	SQ. FT.
UPPER		743	SQ. FT.
TOTAL		2002	SQ. FT.



These plans and renderings are not intended to fully or completely represent the final product. Plans and renderings provided are preliminary layouts only for general review of type and size by client group. All sizes are approximate and subject to revision as design development proceeds. Details including but not limited to colours, interior and exterior details, landscaping, existence and location of retaining walls, views, and type and location of development on surrounding properties are all subject to change. Renderings are an artistic representation of the proposed home.





LOWER FLOOR 621 SQ.FT.

MAIN FLOOR 638 SQ.FT.

UPPER FLOOR 743 SQ.FT.

## SL 25 1455 Stella Lane 3 BEDROOMS | 2.5 BATHS

### SPECIFICATIONS

LOWER	628	SQ. FT.
MAIN	640	SQ. FT.
UPPER	771	SQ. FT.
TOTAL	2039	SQ. FT.



These plans and renderings are not intended to fully or completely represent the final product. Plans and renderings provided are preliminary layouts only for general review of type and size by client group. All sizes are approximate and subject to revision as design development proceeds. Details including but not limited to colours, interior and exterior details, landscaping, existence and location of retaining walls, views, and type and location of development on surrounding properties are all subject to change. Renderings are an artistic representation of the proposed home.





LOWER FLOOR 628 SQ.FT.

MAIN FLOOR 640 SQ.FT.

UPPER FLOOR 771 SQ.FT.

## SL 27 1459 Stella Lane 3 BEDROOMS | 2.5 BATHS

### SPECIFICATIONS

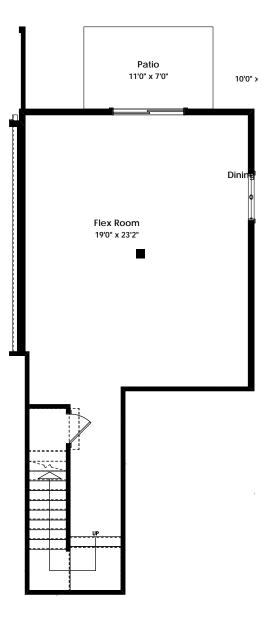
LOWER	623	SQ. FT.
MAIN	635	SQ. FT.
UPPER	743	SQ. FT.
TOTAL	2001	SQ. FT.

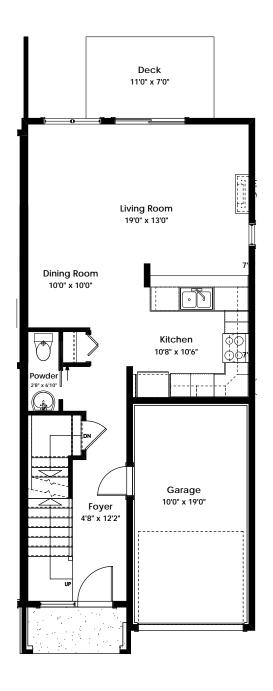


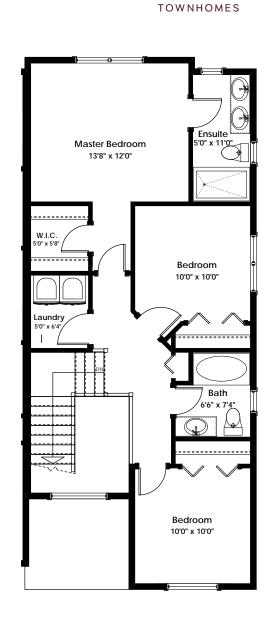
These plans and renderings are not intended to fully or completely represent the final product. Plans and renderings provided are preliminary layouts only for general review of type and size by client group. All sizes are approximate and subject to revision as design development proceeds. Details including but not limited to colours, interior and exterior details, landscaping, existence and location of retaining walls, views, and type and location of development on surrounding properties are all subject to change. Renderings are an artistic representation of the proposed home.



ATLAS







LOWER FLOOR 623 SQ.FT.

MAIN FLOOR 635 SQ.FT.

UPPER FLOOR 743 SQ.FT.

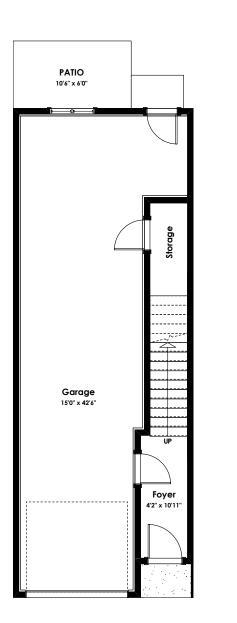
## SL 35 1481 Stella Lane 3 BEDROOMS | 2.5 BATHS

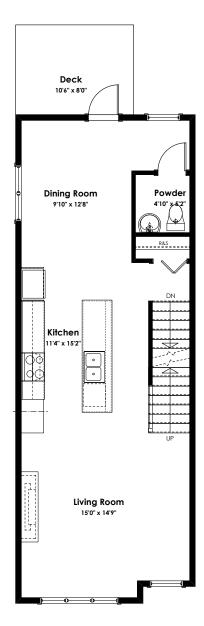
LOWER	132	SQ. FT.
MAIN		
	689	SQ. FT.
UPPER	704	SQ. FT.
TOTAL	1525	SQ. FT.

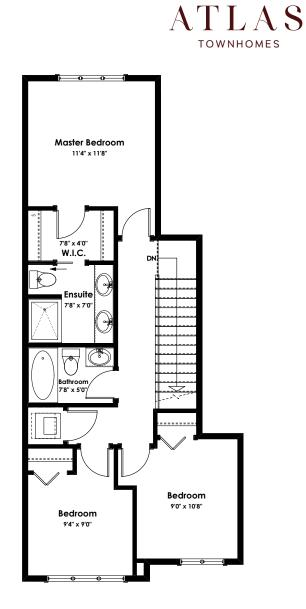


These plans and renderings are not intended to fully or completely represent the final product. Plans and renderings provided are preliminary layouts only for general review of type and size by client group. All sizes are approximate and subject to revision as design development proceeds. Details including but not limited to colours, interior and exterior details, landscaping, existence and location of retaining walls, views, and type and location of development on surrounding properties are all subject to change. Renderings are an artistic representation of the proposed home.









LOWER FLOOR 132 SQ.FT.

MAIN FLOOR 689 SQ.FT.

UPPER FLOOR 704 SQ.FT.

## SL 36 1483 Stella Lane 3 BEDROOMS | 2.5 BATHS

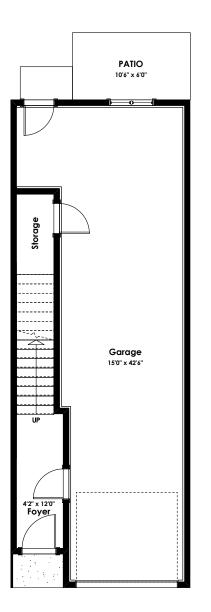
#### SPECIFICATIONS

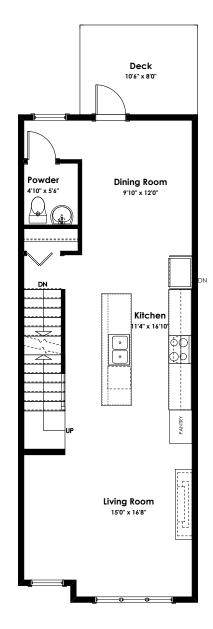
137	SQ. FT.
689	SQ. FT.
707	SQ. FT.
1533	SQ. FT.
	689 707

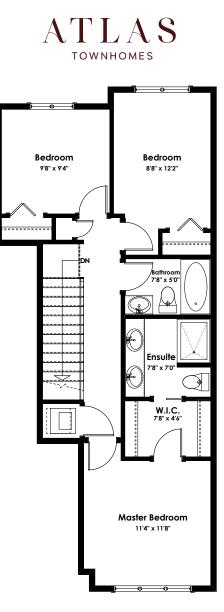


These plans and renderings are not intended to fully or completely represent the final product. Plans and renderings provided are preliminary layouts only for general review of type and size by client group. All sizes are approximate and subject to revision as design development proceeds. Details including but not limited to colours, interior and exterior details, landscaping, existence and location of retaining walls, views, and type and location of development on surrounding properties are all subject to change. Renderings are an artistic representation of the proposed home.









LOWER FLOOR 137 SQ.FT.

MAIN FLOOR 689 SQ.FT.

UPPER FLOOR 707 SQ.FT.

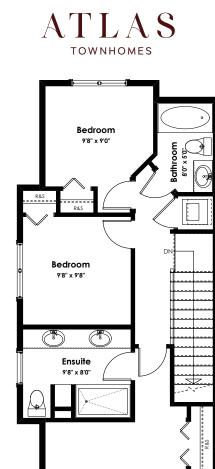
## SL 37 1487 Stella Lane 3 BEDROOMS | 2.5 BATHS

MAIN 732 s UPPER 748 so			
UPPER 748 so	LOWER	137	SQ. FT.
	MAIN	732	SQ. FT.
	UPPER	748	SQ. FT.
IUIAL IOI/ S	TOTAL	1617	SQ. FT.



These plans and renderings are not intended to fully or completely represent the final product. Plans and renderings provided are preliminary layouts only for general review of type and size by client group. All sizes are approximate and subject to revision as design development proceeds. Details including but not limited to colours, interior and exterior details, landscaping, existence and location of retaining walls, views, and type and location of development on surrounding properties are all subject to change. Renderings are an artistic representation of the proposed home.

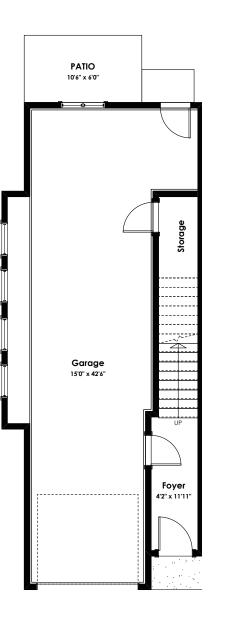


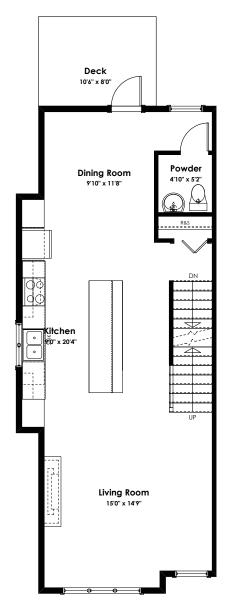


Master Bedroom

12'8" x 14'0"

-





UPPER FLOOR 748 SQ.FT.

LOWER FLOOR 137 SQ.FT.

MAIN FLOOR 732 SQ.FT.

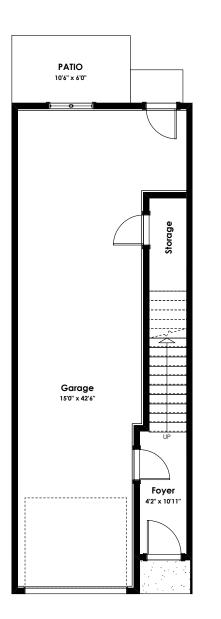
## SL 38 1489 Stella Lane 3 BEDROOMS | 2.5 BATHS

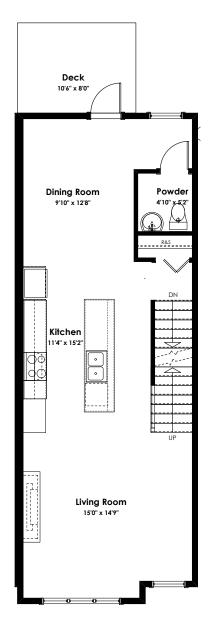
LOWER	132	SQ. FT.
MAIN	689	SQ. FT.
UPPER	704	SQ. FT.
TOTAL	1525	SQ. FT.

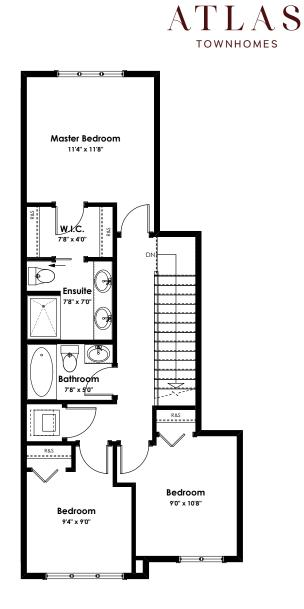


These plans and renderings are not intended to fully or completely represent the final product. Plans and renderings provided are preliminary layouts only for general review of type and size by client group. All sizes are approximate and subject to revision as design development proceeds. Details including but not limited to colours, interior and exterior details, landscaping, existence and location of retaining walls, views, and type and location of development on surrounding properties are all subject to change. Renderings are an artistic representation of the proposed home.









LOWER FLOOR 132 SQ.FT.

MAIN FLOOR 689 SQ.FT.

UPPER FLOOR 704 SQ.FT.

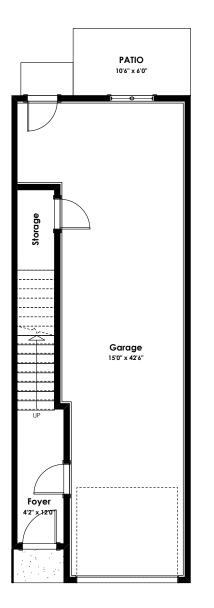
## SL 39 1491 Stella Lane 3 BEDROOMS | 2.5 BATHS

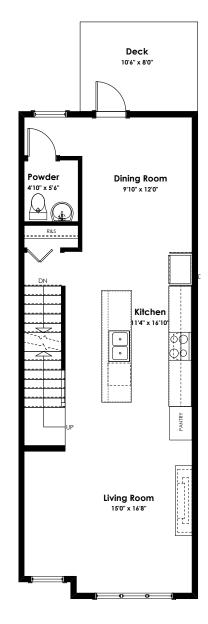
LOWER	137	SQ. FT.
MAIN	689	SQ. FT.
UPPER	707	SQ. FT.
TOTAL	1533	SQ. FT.

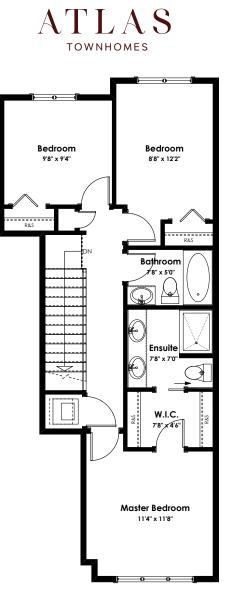


These plans and renderings are not intended to fully or completely represent the final product. Plans and renderings provided are preliminary layouts only for general review of type and size by client group. All sizes are approximate and subject to revision as design development proceeds. Details including but not limited to colours, interior and exterior details, landscaping, existence and location of retaining walls, views, and type and location of development on surrounding properties are all subject to change. Renderings are an artistic representation of the proposed home.









LOWER FLOOR 137 SQ.FT.

MAIN FLOOR 689 SQ.FT.

UPPER FLOOR 707 SQ.FT.

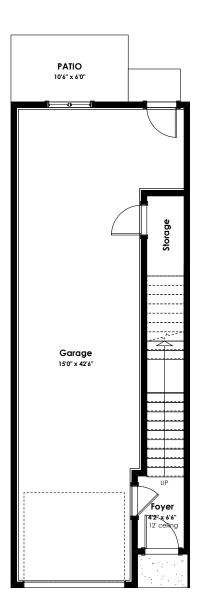
## SL 40 1495 Stella Lane 3 BEDROOMS | 2.5 BATHS

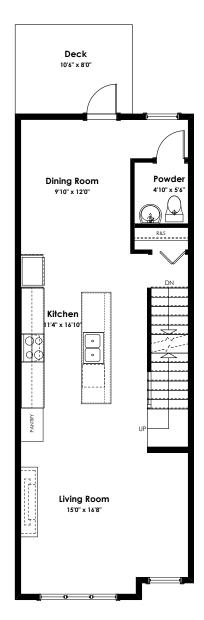
LOWER		133	SQ. FT.
MAIN		689	SQ. FT.
UPPER		707	SQ. FT.
TOTAL		1529	SQ. FT.

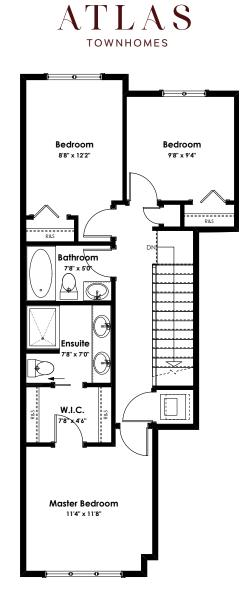


These plans and renderings are not intended to fully or completely represent the final product. Plans and renderings provided are preliminary layouts only for general review of type and size by client group. All sizes are approximate and subject to revision as design development proceeds. Details including but not limited to colours, interior and exterior details, landscaping, existence and location of retaining walls, views, and type and location of development on surrounding properties are all subject to change. Renderings are an artistic representation of the proposed home.









LOWER FLOOR 133 SQ.FT.

MAIN FLOOR 689 SQ.FT.

UPPER FLOOR 707 SQ.FT.

## SL 41 1497 Stella Lane 3 BEDROOMS | 2.5 BATHS

LOWER		132	SQ. FT.
MAIN	\//	689	SQ. FT.
UPPER		704	SQ. FT.
TOTAL	$\sim$	1525	SQ. FT.

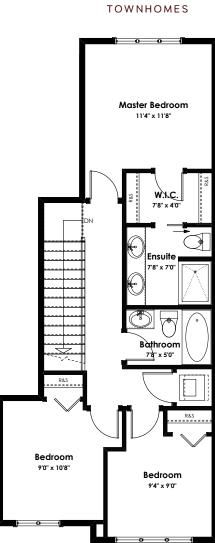


These plans and renderings are not intended to fully or completely represent the final product. Plans and renderings provided are preliminary layouts only for general review of type and size by client group. All sizes are approximate and subject to revision as design development proceeds. Details including but not limited to colours, interior and exterior details, landscaping, existence and location of retaining walls, views, and type and location of development on surrounding properties are all subject to change. Renderings are an artistic representation of the proposed home.



ATLAS





LOWER FLOOR 132 SQ.FT.

MAIN FLOOR 689 SQ.FT.

UPPER FLOOR 704 SQ.FT.

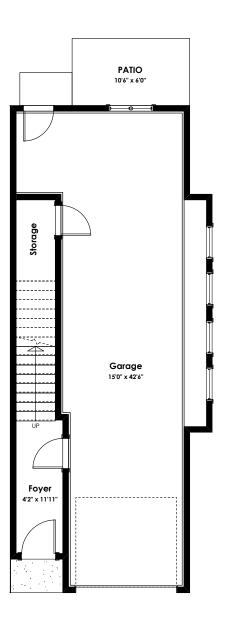
## SL 42 1499 Stella Lane 3 BEDROOMS | 2.5 BATHS

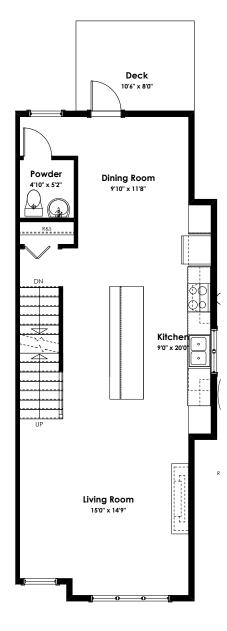
LOWER 137   MAIN 732   UPPER 748   TOTAL 1617	
UPPER 748	SQ. FT.
	SQ. FT.
TOTAL 1617	SQ. FT.
	SQ. FT.

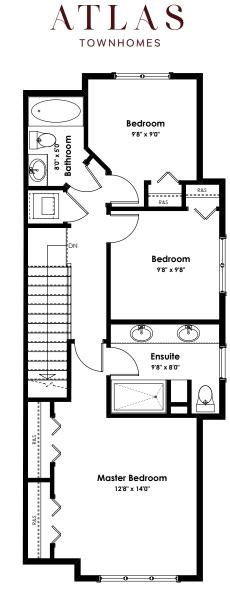


These plans and renderings are not intended to fully or completely represent the final product. Plans and renderings provided are preliminary layouts only for general review of type and size by client group. All sizes are approximate and subject to revision as design development proceeds. Details including but not limited to colours, interior and exterior details, landscaping, existence and location of retaining walls, views, and type and location of development on surrounding properties are all subject to change. Renderings are an artistic representation of the proposed home.









LOWER FLOOR 137 SQ.FT.

MAIN FLOOR 732 SQ.FT.

UPPER FLOOR 748 SQ.FT.

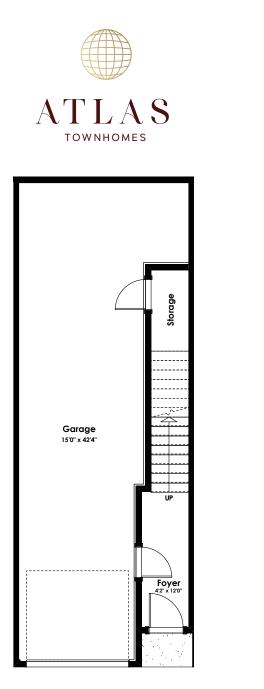
## SL 52 1466 Stella Lane 3 BEDROOMS | 2.5 BATHS

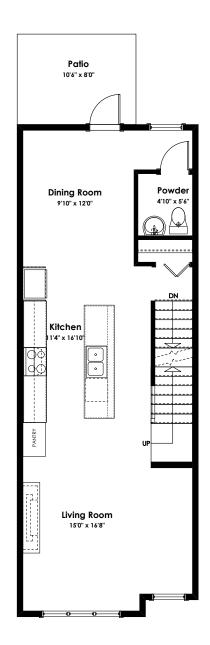
#### SPECIFICATIONS

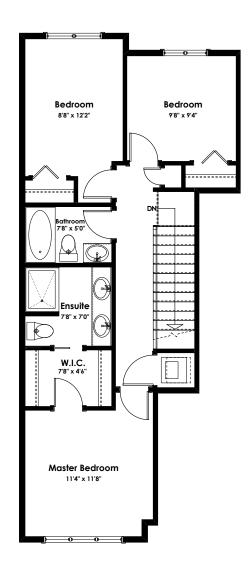
127 50 51
<u>137</u> SQ. F1
689 SQ. F
707 SQ. FT
1533 SQ. F1



These plans and renderings are not intended to fully or completely represent the final product. Plans and renderings provided are preliminary layouts only for general review of type and size by client group. All sizes are approximate and subject to revision as design development proceeds. Details including but not limited to colours, interior and exterior details, landscaping, existence and location of retaining walls, views, and type and location of development on surrounding properties are all subject to change. Renderings are an artistic representation of the proposed home.







LOWER FLOOR 137 SQ.FT.

MAIN FLOOR 689 SQ.FT.

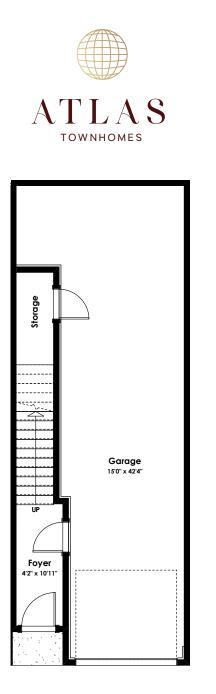
UPPER FLOOR 707 SQ.FT.

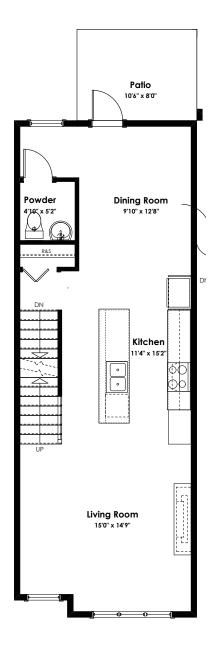
## SL 53 1464 Stella Lane 3 BEDROOMS | 2.5 BATHS

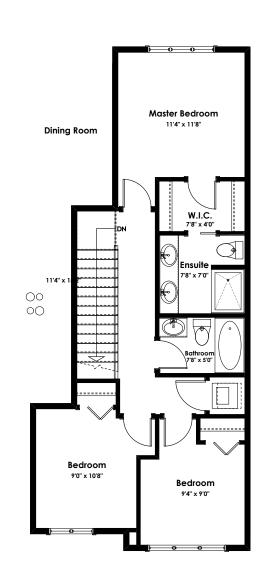
	32 589	<u>SQ. FT.</u> SQ. FT.
MAIN 6	689	SQ. FT.
UPPER 7	'04	SQ. FT.
TOTAL 1	525	SQ. FT.



These plans and renderings are not intended to fully or completely represent the final product. Plans and renderings provided are preliminary layouts only for general review of type and size by client group. All sizes are approximate and subject to revision as design development proceeds. Details including but not limited to colours, interior and exterior details, landscaping, existence and location of retaining walls, views, and type and location of development on surrounding properties are all subject to change. Renderings are an artistic representation of the proposed home.







LOWER FLOOR 132 SQ.FT.

MAIN FLOOR 689 SQ.FT.

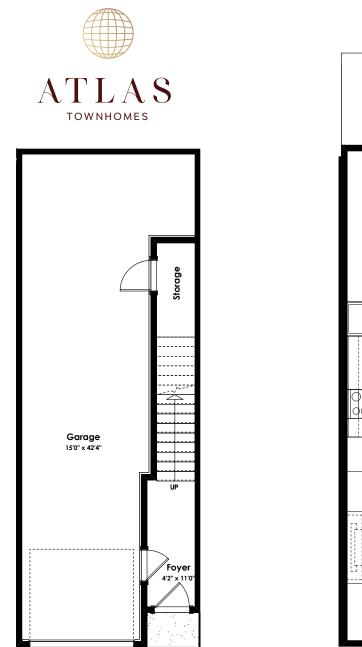
UPPER FLOOR 704 SQ.FT.

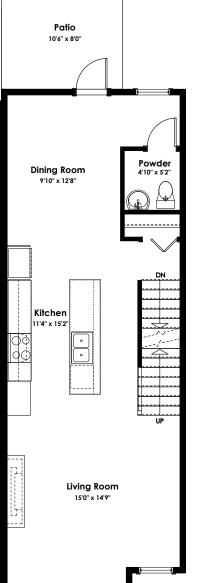
## SL 54 1462 Stella Lane 3 BEDROOMS | 2.5 BATHS

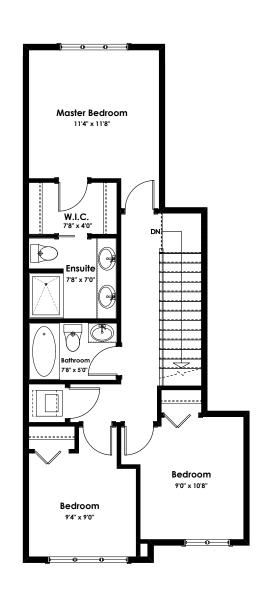
132	SQ. FT.
689	SQ. FT.
704	SQ. FT.
1525	SQ. FT.
	689 704



These plans and renderings are not intended to fully or completely represent the final product. Plans and renderings provided are preliminary layouts only for general review of type and size by client group. All sizes are approximate and subject to revision as design development proceeds. Details including but not limited to colours, interior and exterior details, landscaping, existence and location of retaining walls, views, and type and location of development on surrounding properties are all subject to change. Renderings are an artistic representation of the proposed home.







LOWER FLOOR 132 SQ.FT.

MAIN FLOOR 689 SQ.FT.

-0

UPPER FLOOR 704 SQ.FT.

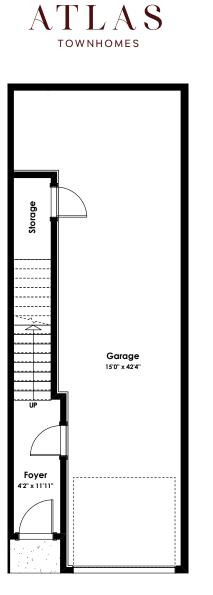
## SL 55 1460 Stella Lane 3 BEDROOMS | 2.5 BATHS

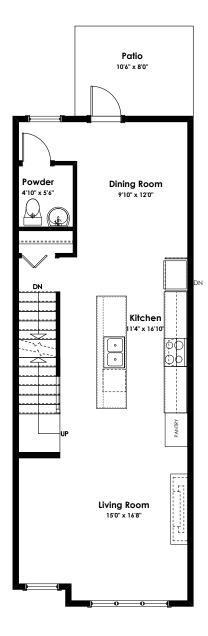
LOWER	13	87 SQ. FT.
MAIN	6	89 SQ. FT.
UPPER	70	07 SQ. FT.
TOTAL	15	533 SQ. FT.

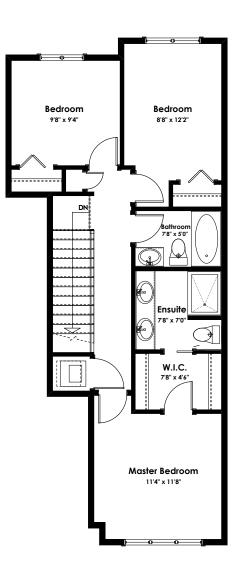


These plans and renderings are not intended to fully or completely represent the final product. Plans and renderings provided are preliminary layouts only for general review of type and size by client group. All sizes are approximate and subject to revision as design development proceeds. Details including but not limited to colours, interior and exterior details, landscaping, existence and location of retaining walls, views, and type and location of development on surrounding properties are all subject to change. Renderings are an artistic representation of the proposed home.









LOWER FLOOR 137 SQ.FT.

MAIN FLOOR 689 SQ.FT.

UPPER FLOOR 707 SQ.FT.