



# Developer



# Designer

# vd Victoria 9 design group

## Construction



# CREATING INTUITIVE DESIGN







# EXERCISE YOUR MIND AND BODY

### YMCA / YWCA



Four stories of fun for the whole family! opened in Spring 2016. Located in Westhills near Langford's City Centre Park, this family facility features a lap pool and offers a brand new wave pool, water slides, a lazy river, therapy pools, day care, fitness facilities and more.

## FIND ADVENTURE AROUND EVERY CORNER


## LOCAL TRAILS

# **Gravity Zone & Nature Trail**

This spectacular trail incorporates extensive hiking and mountain biking trails for all skill levels. Visitors can enjoy several mountain and ocean viewpoints along the trail, while cyclists can practice their skills on jumps, obstacles, easy switchbacks or double black diamond trails.


## **Ed Nixon Trail**

A popular 4.5km forested route along Langford Lake, primarily used for walking, running, and mountain biking.



## Parkdale Hill

Dedicated to the City of Langford in 2021, Parkdale Hill offers 35 acres of vibrant forest with meandering trails. Those who hike to the top are rewarded with panoramic views of downtown Victoria, the Olympic Mountains and mainland BC.



## KNOWLEDGE IS POWER

### NEW SCHOOLS

Pexsisen Elementary School and Center Mountain Lellum Middle school are two new schools that opened their doors in Westhills to students in 2022. The schools are

designed to be modern learning environments and feature state-of-the-art facilities such as libraries, computer labs, and science labs. Pexsisen Elementary & Center Lellum Middle Schools are committed to providing a safe and inclusive learning environment that promotes student growth and success.



## INCLUDED FEATURES

- Quartz countertops in kitchen & bathrooms, with under mount sinks
- Ceramic tile backsplash in kitchen
- · Custom kitchen and bathroom cabinetry with soft close hardware
- Recessed under cabinet lighting
- Energy Star stainless steel appliance package including natural gas range, dishwasher, French door fridge with bottom freezer, chimney hood fan, microwave, front load washer and dryer
- Tile flooring in main bath and ensuite
- Ensuite bath with walk-in tile surround shower & frameless glass door
- One-piece tub/shower combination in main bath
- Stacked washer and dryer (select units)
- 3 interior motion lights
- High quality German engineered Laminate wood flooring throughout main living areas
- Premium carpet with ecofriendly underlay on stairs, bedroom level and flex room (plan specific)
- 9' ceiling on main floor
- Wood interior window surrounds and trim package
- Painted wood interior railings and banister
- 2" poly wood horizontal window blinds (white)
- · Natural gas fireplace with custom mantle in main living area (select units)
- Electric fireplace with custom mantle in main living area (select units)
- 3 paired cable and ethernet ports & 1 USB outlet
- · Ductless heating & cooling system. Back up electric baseboard heat
- · Natural gas hot water on demand with recirculation line
- Fibre Optic telecommunications network connected to smart panel



## EXTERIOR FEATURES

Low maintenance, durable Hardie Color Plus siding

30-year fibreglass shingle roof

Cultured stone or brick accents to enhance curb appeal (on select plans)

Argon double glazed, low-E Energy Star vinyl windows

Exposed aggregate patios, wood vinyl decks with aluminum pickets & railings (select plans)

Fully landscaped front and back yard with in-ground irrigation

12 months of front yard lawn care (seasonal mowing)

2 frost resistant hose bibs

2 weatherproof GFI electrical outlets

Soffit plug near front entry

Fenced rear yard

# COASTAL PALETTE& FINISHES



# PLUSH CARPET STAIRS, UPPER HALL, BEDROOMS, CLOSETS, LOWER LEVEL HALLWAY & FLEX ROOM (PLAN SPECIFIC)



LUXURY EUROPEAN LAMINATE FLOORING FOYER, MAIN FLOOR THROUGHOUT INCLUDING POWDER ROOM.



LUXURY VINYL LAUNDRY ROOM / CLOSET



PORCELAIN TILE
BATHROOM FLOORS
EXCLUDING POWDER ROOM



WHITE CERAMIC TILE
ENSUITE SHOWER WALLS
WITH FRAMELESS GLASS DOOR



# QUARTZ COUNTERTOPS KITCHEN & BATHROOM EXCLUDING POWDER ROOM

MATTE WHITE FLAT PANEL LAMINATE KITCHEN UPPER & BATHROOMS

CERAMIC TILE
KITCHEN BACKSPLASH

KITCHEN LOWERS

MATTE GREY FLAT PANEL LAMINATE



# WOODLAND PALETTE& FINISHES



# PLUSH CARPET STAIRS, UPPER HALL, BEDROOMS, CLOSETS, LOWER LEVEL HALLWAY & FLEX ROOM (PLAN SPECIFIC)



LUXURY EUROPEAN LAMINATE FLOORING FOYER, MAIN FLOOR THROUGHOUT INCLUDING POWDER ROOM.



LUXURY VINYL LAUNDRY ROOM / CLOSET



PORCELAIN TILE
ALL BATHROOMS
EXCLUDING POWDER ROOM



WHITE CERAMIC TILE ENSUITE SHOWER WALLS WITH FRAMELESS GLASS DOOR





GRADIENT WHITE CERAMIC TILE
KITCHEN BACKSPLASH

WOOD TEXTURE LAMINATE KITCHEN BASE CABINETS

MATTE WHITE FLAT PANEL KITCHEN UPPER CABINETS & BATHROOM VANITIES



# DINING & UPPER STAIRWELL (PLAN SPECIFIC)

## MASTER BEDROOM





MAIN & ENSUITE BATHS




POWDER ROOM

STAIRWELL (PLAN SPECIFIC)









2 3/4" WIDTH HEMLOCK WOOD RAILINGS 1 1/4" SPINDLES

CEILING FLAT WHITE



WALLS CRUSHED ICE



ALL INTERIOR DOORS, DOOR CASING, WINDOW CASING, BASEBOARDS SATIN FINISH WHITE



STAIRCASE SPINDLES, RAILING POSTS, HAND RAIL SATIN FINISH WHITE









# NATURAL GAS FIREPLACE (NOT EXACTLY AS SHOWN)



ELECTRIC FIREPLACE
LIVING ROOM
NOT EXACTLY AS SHOWN
SAME AS GAS FIREPLACE



CUSTOM MANTLE LIVING ROOM NOT EXACTLY AS SHOWN



DISHWASHER



NATURAL GAS RANGE



HOOD FAN



**MICROWAVE** 



FRENCH DOOR FRIDGE



# HANDLESET EXTERIOR FRONT DOOR



# INTERIOR & EXTERIOR DOOR HANDLES EXCLUDING FRONT DOOR



**ALL INTERIOR DOORS** 



EXTERIOR DOORS
INTERIOR GARAGE DOOR
EXCLUDING FRONT DOOR



WASHER FRONT LOAD



DRYER FRONT LOAD



KITCHEN FAUCET HIGH ARCH PULLDOWN, CHROME



KITCHEN SINK LARGE SINGLE BOWL, STAINLESS STEEL

# SHOWER FAUCET ENSUITE CHROME



SHOWER BASE ENSUITE



TUB/SHOWER FAUCET MAIN BATH, CHROME



ALL BATHROOMS





# HAND TOWEL BAR POWDER ROOM, CHROME



# TP HOLDER ALL BATHROOMS, CHROME



KITCHEN & BATHROOM DOORS & DRAWERS, CHROME



TOWEL BAR
MAIN & BATH, CHROME



# UPGRADES



MAGNETIC HAND HELD SHOWER HEAD, CHROME



APRON FRONT DOUBLE SINK, STAINLESS STEEL SINK



HAND HELD SHOWER HEAD ON SLIDE BAR, CHROME







RAINFALL SHOWER HEAD EXTENDED FROM WALL WITH DIVERTER, CHROME





Living in a great community is like having a reliable network. You can count on your neighbors to keep an eye on your property & lend a hand when needed, it's a practical arrangement that makes life a little easier.

ATLAS TOWNHOME



westhillsbc.com/**townhomes** 250 474-5899 info@westhillsbc.com